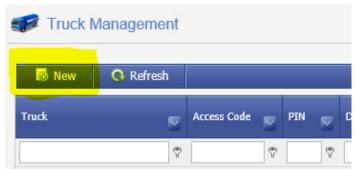
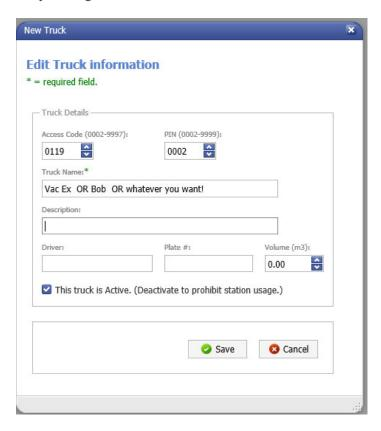
City of London Bulk Water System

Instructions to Create an Account

- 1. Go to the City of London Bulk Water Portal at:
 - https://londonwater.azurewebsites.net/Default.aspx
 - Save this to your favourites for future access.
- 2. Select "Apply for a Flowpoint Account". Complete the account information. You will need a valid email address. You will receive a validation email once your email is confirmed as valid.
- 3. Once approved you will be prompted to create your login password and security questions. (record your information below for future reference)
- 4. Create Users: Go to the "Truck Management" portion of the main screen. Select the "NEW" tab shown below.

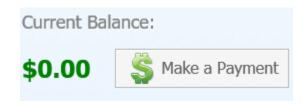


"Truck" name can be any description you like including vehicles or even employee names. We highly recommend using employee names if you have many users as you can DEACTIVATE a user at any time in the event they leave your organization.



Choose a four digit ACCESS code and PIN for each user. The system provides the next available ACCESS CODE but you can see if the number of your choice is available. You are free to choose any PIN number that you like. You will need both ACCESS and PIN codes to receive water.

5. Add value to your account by selecting Make a Payment from the home screen. Credit or Debit is acceptable.



- 6. You are now ready to use the water stations using the ACCESS and PIN codes you created earlier in Truck Management. Note that the Bulk stations are updated with new account information every hour on the hour so there will be a lag time of at most 1 hour once you have made any adjustments to your account. Dispensed amounts are in cubic metres. See conversion chart below.
- 7. To ensure your balance does not run out, check your current balance periodically. Also, your operators will be presented with the remaining volume on your account each time they use the bulk water terminal. Have them notify you when the volume remaining gets low.

Connection Details

You will need to supply the hose and a female 2.5" Camlock Quick connect fitting, shown below, to fill at any of our 8 stations. Two suppliers in London are listed below.



DeeTag
649 Third Street
London Ontario N5V 2C1
Canada 519-659-4673

Taylor Fluid Supplies 2154 Oxford St E London, ON 519-453-0606

We highly recommend that you have a hard connection at you water tank location as well for safety.

Volume Conversion Chart

Gallons (IMP)	Litres	Cubic Metres	Cost *
1	4.546	0.005	\$0.02
100	455	0.45	\$1.82
220	1000	1	\$4.05
1000	4546	4.55	\$18.43
5000	22730	22.73	\$92.06

* Cost per cubic	\$4.05
metre as of Jan 2022	-

Documentation

You may wish to record your account information below and print it out for quick reference.

Username:	(email address)
Password:	
Security Question:	
Security Answer:	

Truck or User Name	ACCESS CODE	PIN

Please direct any questions you may have to bulkwater@london.ca or directly to any one of the following:



Jeff Kuchta

Technologist II **Water Operations** City of London

AJ Tyler Operations Centre 663 Bathurst St London, ON N5Z 1P8

P: 519-661-CITY (2489) x 5541 | Fax: 519-661-2352

jkuchta@london.ca | www.london.ca



Scott Koshowski, P.Eng

Water Operations Engineer Water Operations Division London City of London

AJ Tyler Operations Centre 663 Bathurst St London, ON N5Z 1P8

P: 519. 661.CITY (2489) x 7503 | Fax: 519.661.2352

skoshows@london.ca | www.london.ca

